0

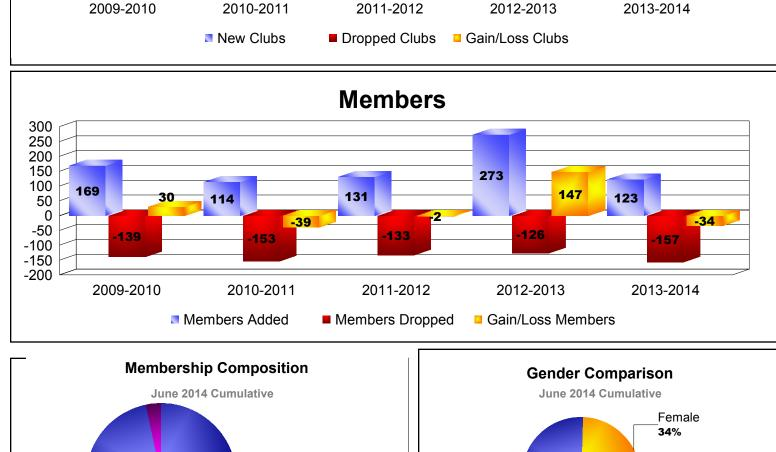
-1 -2

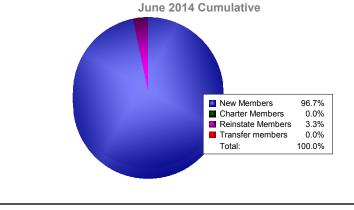
-3 -4 -5 0

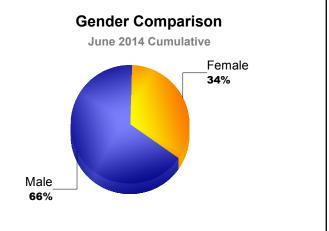
Year	New Clubs	Dropped Clubs	Gain/ Loss Clubs	New Members	Charter Members	Reinstate Members	Transfer Members	Total Member Added	Total Members Dropped	Gain/ Loss Members
2009-2010	1	-1	0	132	23	12	2	169	-139	30
2010-2011	0	-1	-1	108	0	5	1	114	-153	-39
2011-2012	0	-5	-5	123	0	8	0	131	-133	-2
2012-2013	2	0	2	213	48	9	3	273	-126	147
2013-2014	0	0	0	119	0	4	0	123	-157	-34
Average	1	-1	-1	139	14	8	1	162	-142	20
2					Club	S				

-5

-5







0

-1 -1